

# Technologies for Turbofan Noise Reduction

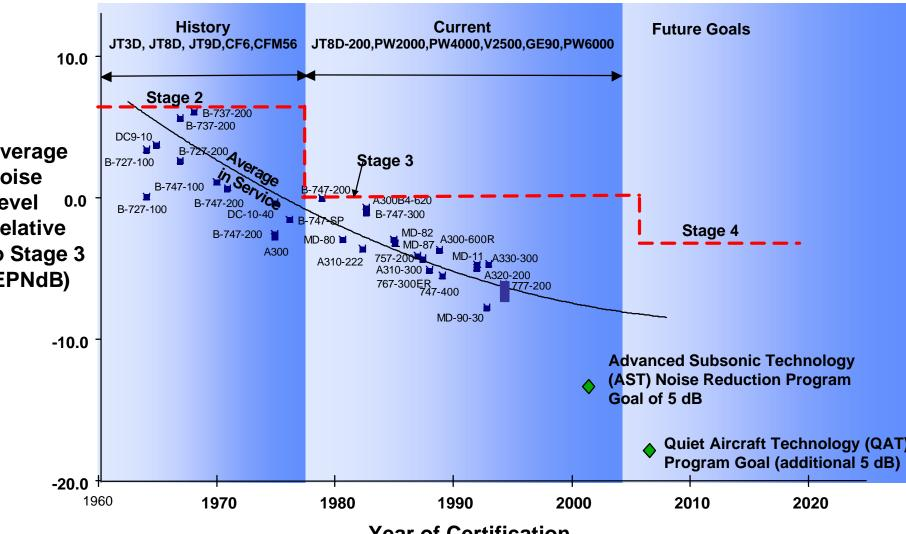
Dennis Huff NASA Glenn Research Center Cleveland, Ohio U.S.A.

Special thanks to Edmane Envia, James Bridges and Mike Jones

presented at 10<sup>th</sup> AIAA/CEAS Aeroacoustics Conference Manchester, United Kingdom May 11, 2004

# NASA

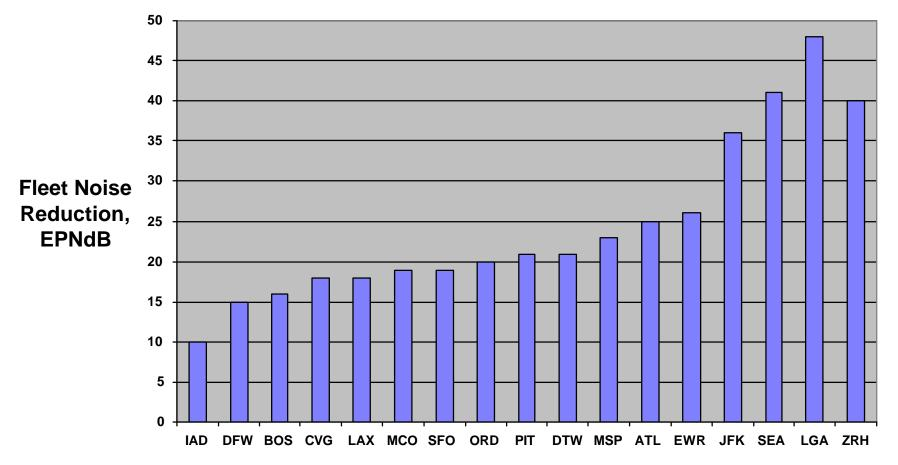
### New Technology Enables Aircraft To Meet Future Requirements



Year of Certification

# Aircraft Fleet Noise Reduction Needed For 55 LDN Noise Contours Within Airport Boundaries

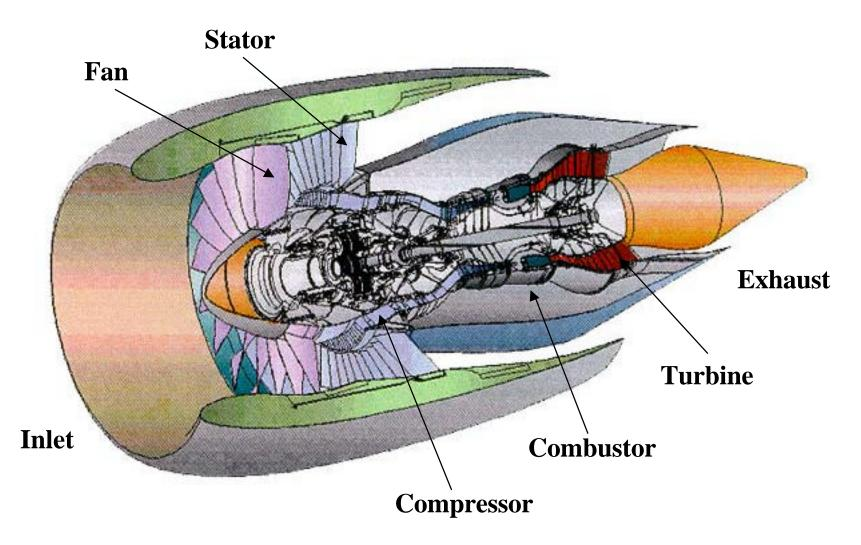
According to a document from the U.S. Environmental Protection Agency (EPA) published in the 1970's, 55 LDN is the outdoor noise exposure level "requisite to protect the public health and welfare with an adequate margin of safety". The phrase "health and welfare" is defined as "complete physical, mental and social well-being and not merely the absence of disease and infirmity".



Analysis by Don Garber, NASA Langley, using NoiseMap



### Pratt & Whitney's PW8000 Turbofan Engine (Conceptual)





### **Engine Noise Reduction Technologies**

Higher Bypass Ratio



#### Scarf Inlets



#### Forward-Swept Fans



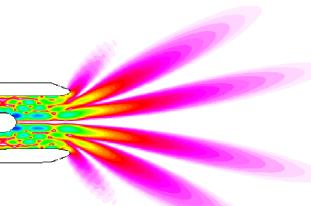
#### Swept/Leaned Stator




#### **Chevron** Nozzles



Noise Prediction



Active Noise Control




### OUTLINE



- Source Diagnostics Tests
- Fan Noise
- Jet Noise
- Static Engine Tests & Flight Validation
- Future Directions




### Small Hot Jet Acoustic Rig (SHJAR)



Bridges & Wernet (AIAA Paper 2003-3130)

#### **Flow Diagnostics**

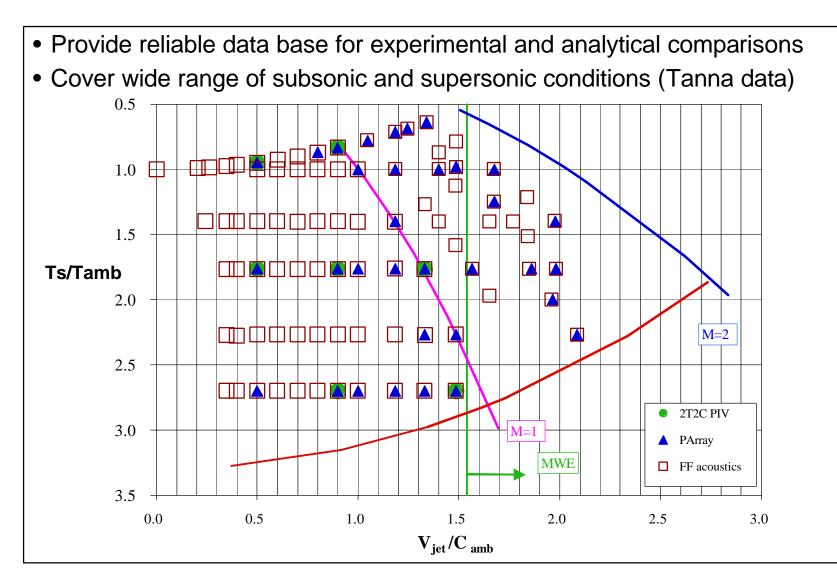


**Far-field Acoustics** 

Koch, Bridges, Brown & Khavaran (INCE NOISE-CON 2003)

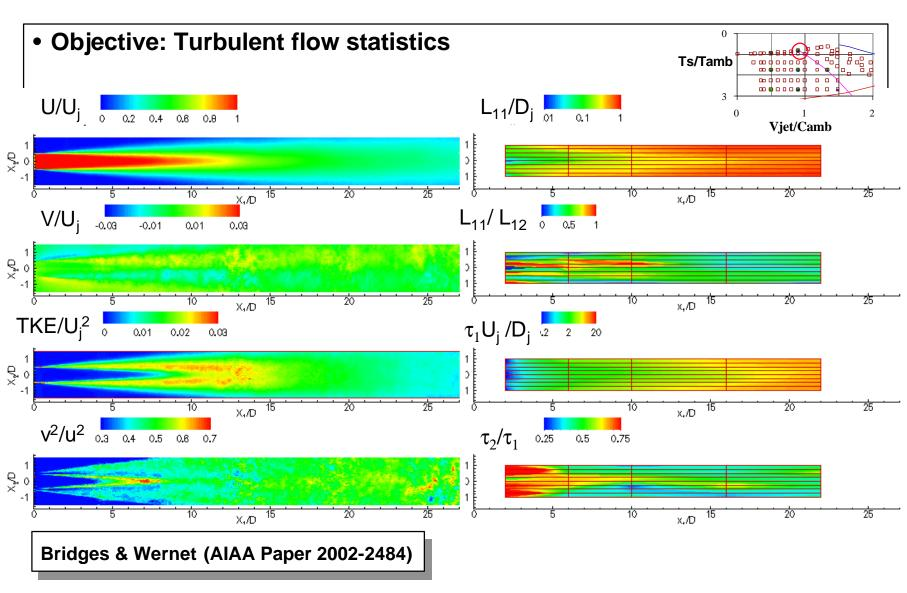


### Jet Noise Baseline Data For CFD/CAA Validation



### NASA

### Jet Noise Baseline Data For CFD/CAA Validation

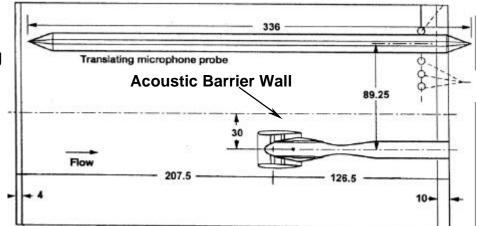




### Fan Source Diagnostics Test (SDT)

#### □ Approach

- Comprehensive Aero-Acoustic Testing
- > Advanced Diagnostics
- Source Separation
  - Inlet vs. exhaust
  - stage vs. rotor-alone



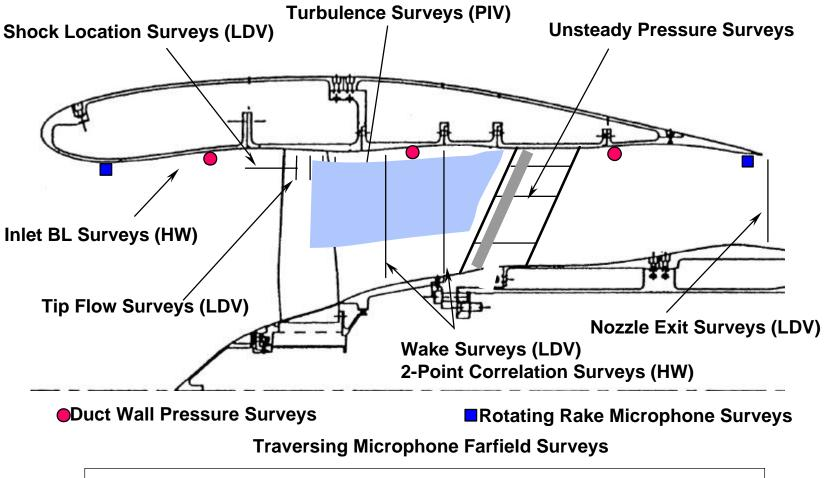
Top View Schematic of NASA's 9' x 15' Low-Speed Wind Tunnel







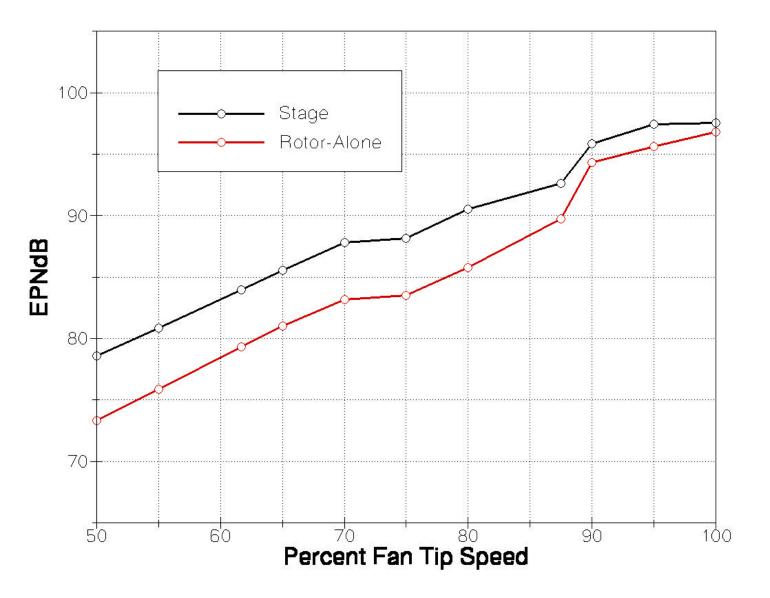
### **Fan Source Diagnostics Test Summary**



Tested 2 Fans, 3 Outlet Guide Vanes and Rotor-Alone Configurations at Multiple Fan Tip Speeds



#### **Rotor-Alone Fan Noise**





### **Fan Source Diagnostics Test - References**

**Rotor Alone Aerodynamic Performance Results** 

Hughes et. al (AIAA Paper 2002-2426)

**Farfield Acoustic Results** 

Woodward et. al (AIAA Paper 2002-2427)

**Tone Modal Structure Results** 

Heidelberg (AIAA Paper 2002-2428)

Wall Measured Circumferential Array Mode Results

Premo & Joppa (AIAA Paper 2002-2429)

**Vane Unsteady Pressure Results** 

Envia (AIAA Paper 2002-2430)

**LDV Measured Flow Field Results** 

Podboy et. al (AIAA Paper 2002-2431)

**Computation of Rotor Wake Turbulence Noise** 

Nallasamy et. al (AIAA Paper 2002-2489)

### Fan Tone Noise Prediction (Frequency Domain)


#### Methodology


- > Fan Wake Description: Steady RANS
- > OGV Acoustic Response: Linearized Euler

Verdon et al. (NASA/CR-2001-210713)

#### Exhaust Tone Levels: Prediction Data\*

Cut-Off Stator (2xBPF)			Cut-On Stator (1xBPF)		
Mode: (m,n)	Power (dB)		Mode: (m,n)	Power (dB)	
(-10,0)	113	111	(-4,0)	124	124
(-10,1)	100	97	(-4,1)	120	120
(-10,2)	101	103			
(-10,3)	102	98			
Total	114	112	Total	125	125





\* Data includes a recently discovered 3 dB correction

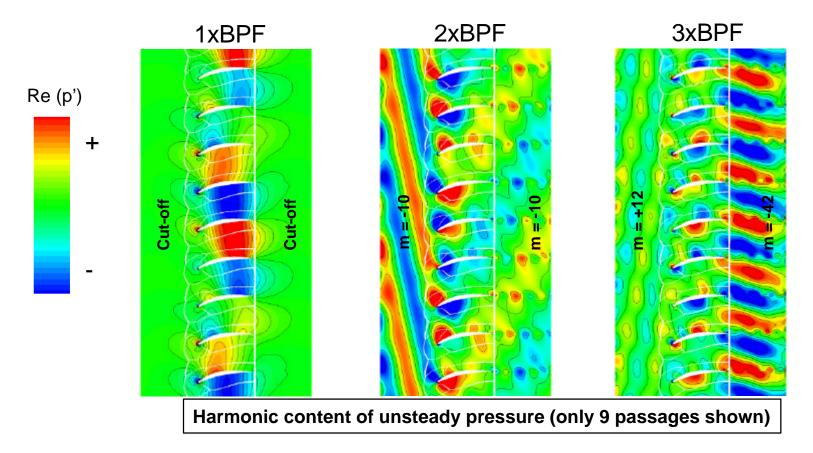


### Computational Aeroacoustics for Fan Noise Prediction (Time-Domain)

#### □ Methodology

Nallasamy et al. (AIAA Paper 2003-3134)

- > Time-Accurate, Non-linear & Inviscid Simulation
- Validated in 2D. Extension to 3D is Underway





#### **Fan Broadband Noise Prediction**

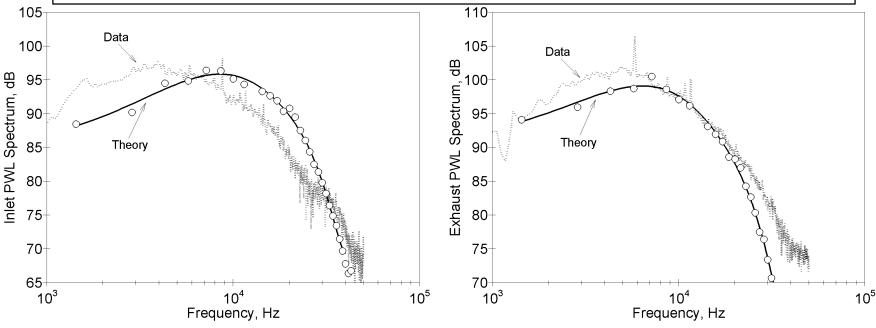
□ Methodology

Nallasamy et al. (AIAA Paper 2002-2489)

Fan Wake Turbulence Description: Steady RANS

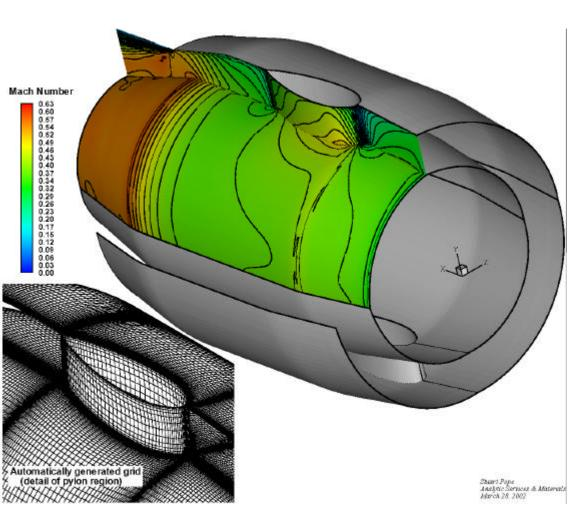
> OGV Acoustic Response: Strip-wise lift response (2D cascade) Classical duct acoustics (3D)

Inlet and Exhaust PWL at Approach Condition (Stator Contribution Only) Data includes both coherent and broadband, theory only includes broadband

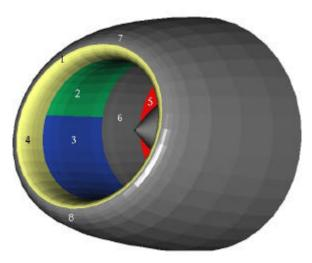




### Fan Noise Duct Propagation CDUCT-LaRC Code



 ✓ Accounts for realistic geometries
✓ Uses CFD to achieve higher quality acoustic predictions
✓ Couples with source codes like LINFLUX or TFaNS



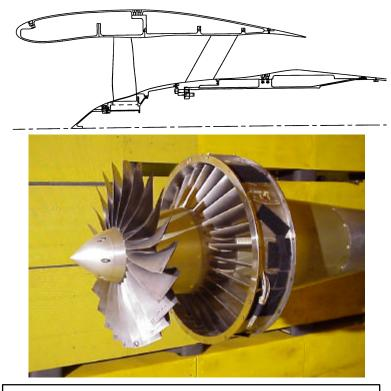
**Scarf Inlets** 



### **Fan Noise Reduction**

#### Low-Count Swept OGV

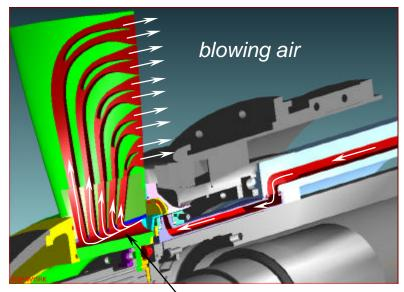
- Low Count Reduces Broadband Noise
- > Sweep Minimizes BPF Tone Penalty



Woodward et al. (AIAA Paper 2002-2427)

#### □ Trailing Edge Blowing

- Fill-In the Rotor Wake
  - reduces tone noise
  - reduces broadband noise




blade internal passages

Sutliff et al. (International J. of Aeroacoustics, Vol. 1, No. 3, 2002)



#### **Fan Noise Reduction**




Virginia Polytechnic Institute Herschel-Quincke (HQ) Tubes NASA Advanced Noise Control Fan (ANCF)



### **Fan Noise Reduction**

#### **NASA/BBN Active Noise Control Fan Test**



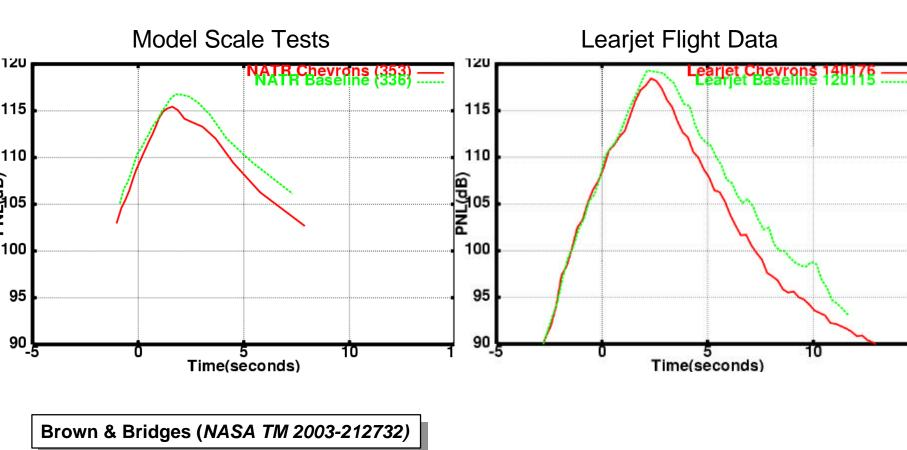


#### **Jet Noise Reduction – Flight Tests**



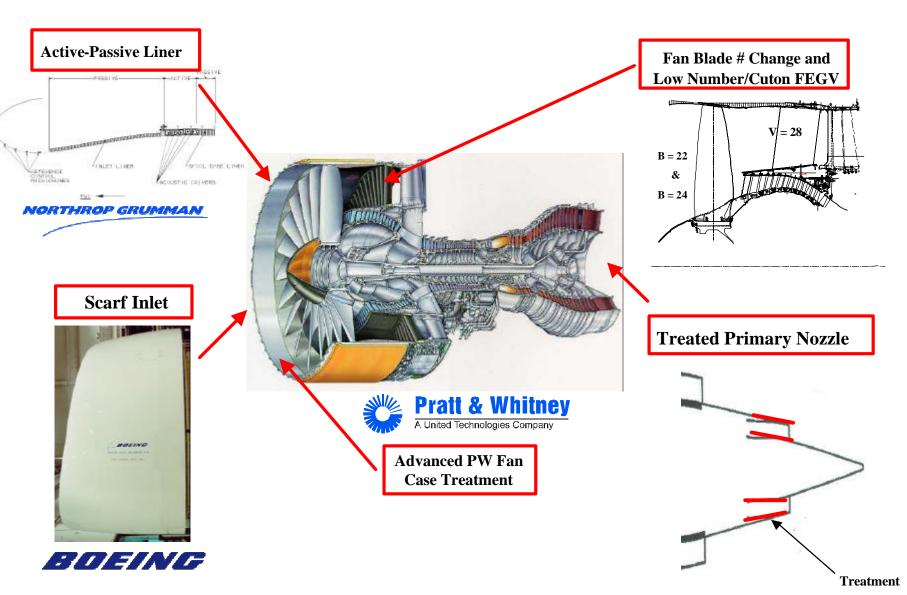


### Model Scale Versus Flight Tests Chevron Benefit Comparison - Perceived Noise Level (PNL)






### Pratt & Whitney PW4098 Engine Test





### Honeywell Flight Demonstration of Noise Reduction Concepts






Variable Nozzle



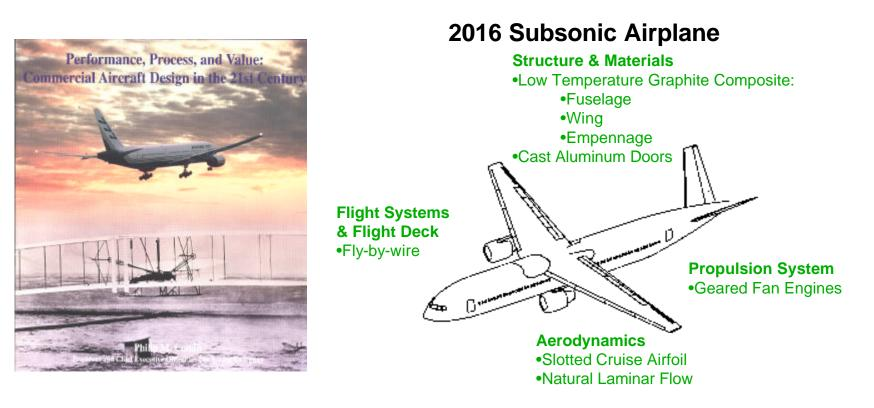
**Chevron Nozzle** 



**Scarf Inlet** 

## NASA

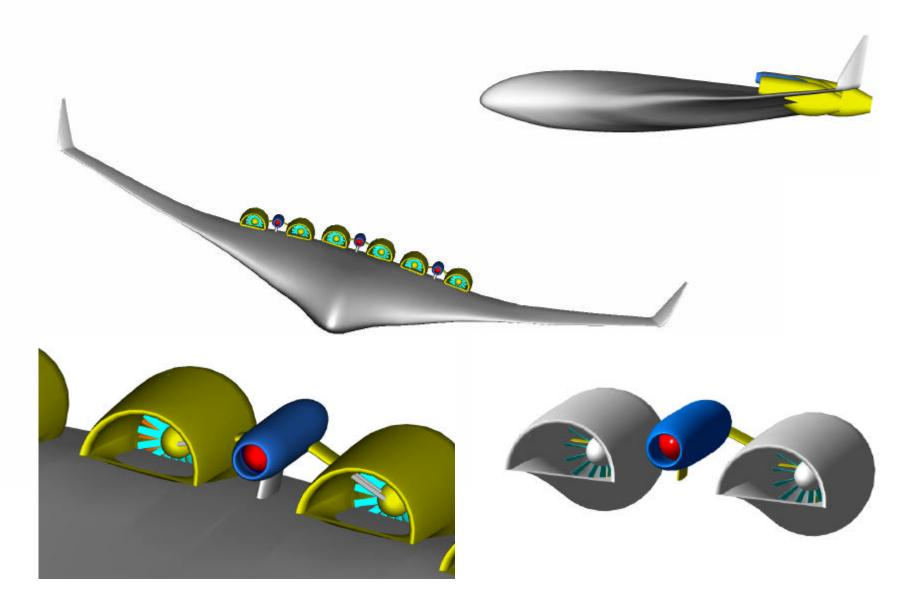
#### **1996 Wright Brothers Lectureship in Aeronautics** by Philip M. Condit, The Boeing Company, October 22, 1996



"Ultra-high-bypass-ratio engines [to] reduce fuel consumption, engine maintenance, and community noise. It might be possible to reduce community noise by 10 dB, thus making airplane noise a nonissue at airports."

#### Dual-Fan Engine Concept On Blended Wing Body





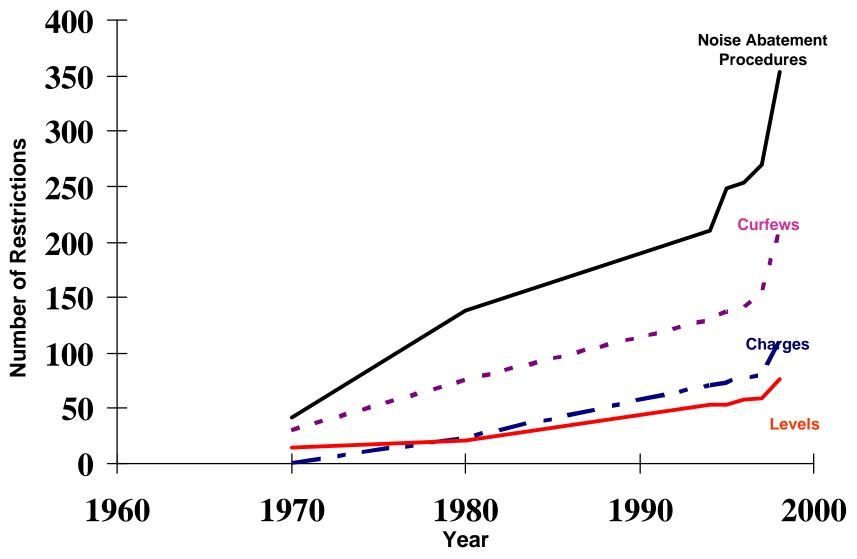


# **Backup Charts**

#### Noise Restrictions Continue to Grow



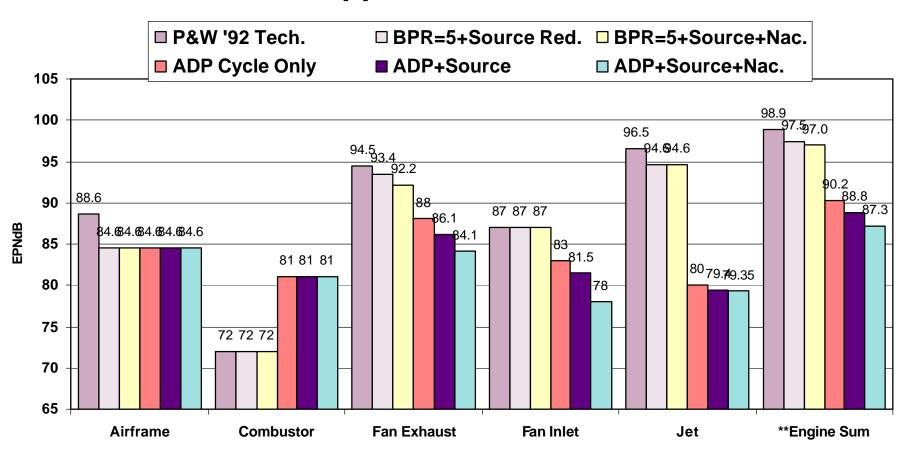
Number of Airports in Database: 591



Source: David H. Reed, Manager of Noise Technology, Boeing Commercial Airplane, 1998

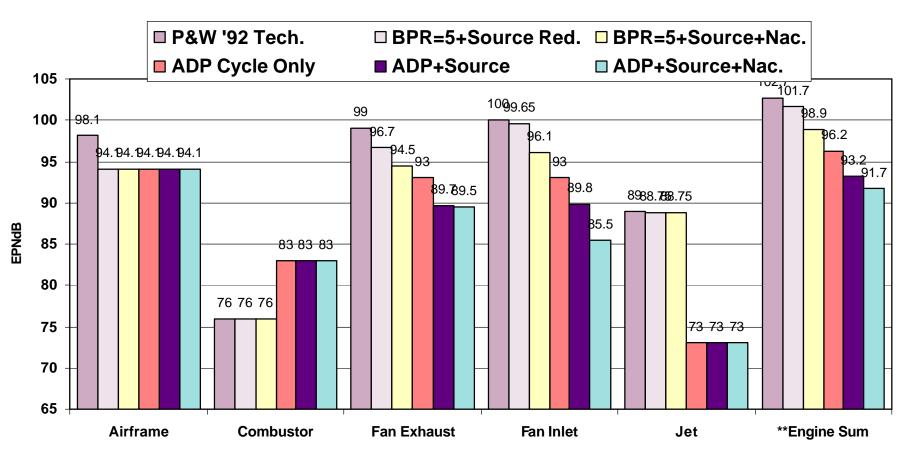


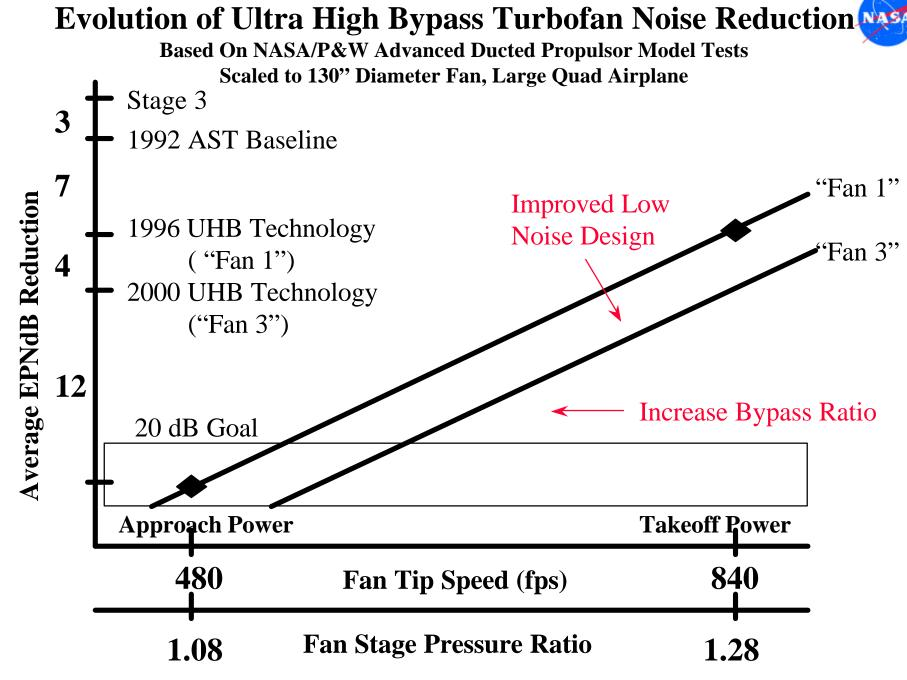
#### Engine Noise Reduction for a Large Quad Aircraft Results From Pratt & Whitney Study Approach Power





#### Engine Noise Reduction for a Large Quad Aircraft Results From Pratt & Whitney Study Sideline Power





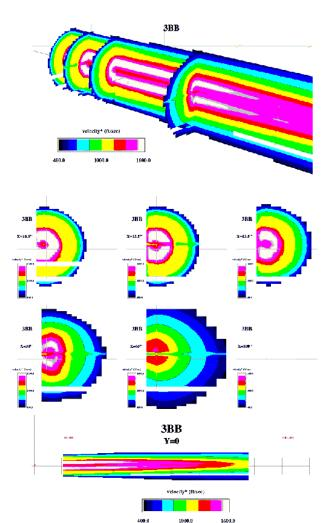


#### Jet Noise Reduction Research 1997 NASA/GE/P&W Separate Flow Nozzle Test

#### **Nozzles of the Future**

#### **Flow Field Measurements**



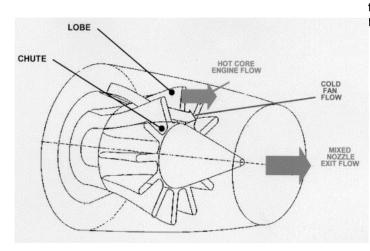


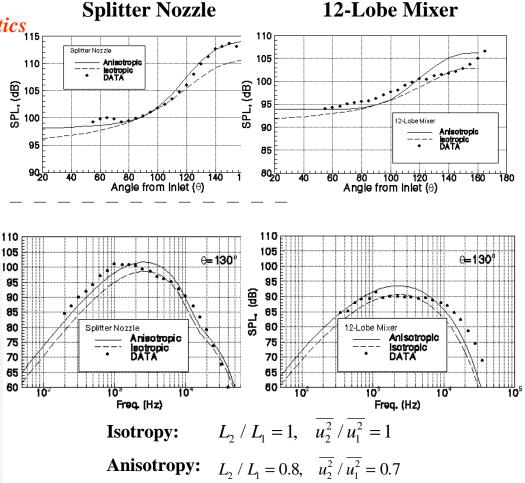
#### **Jet Noise Prediction**

#### MODIFIED "MGB" CODE, now called "MGBK"

Combines CFD solutions with modeling of noise sources to predict far-field acoustics<sub>115</sub>

- Small-scale turbulence noise
- External mixing noise only
- Accounts for both self and shear noise
- Non-isotropic turbulence
- Can be extended to a 3D geometry (assumes flow is locally axisymmetric)

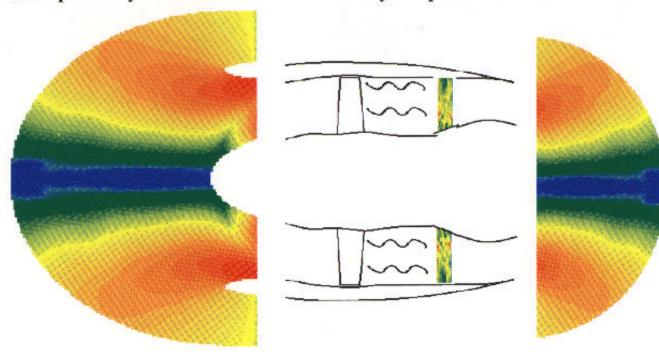








First Integrated Fan Noise Source and Propagation Prediction Code (1994) TFaNS: Theoretical Fan Noise Design/Prediction System Joint Development By P&W/UTRC/NASA For Fully Coupled Interaction Tone Prediction



#### RADIATION

- 1994 Eversman Inlet/Aft Code
- 1996 Improved Eversman Code Caruthers Inlet/Aft Code
- 1998 Asymmetric Code

#### SOURCE

**Classical Flat Plate Theory** 

LINFLUX : 3D Linearized Euler Code

TURBO : 3D Navier-Stokes Code Linear/Non-Linear



#### **Fan Noise Reduction Research** 1996 NASA/Allison Swept & Leaned Stator Test





#### Baseline

#### Swept Stators

# Swept/Leaned Stators









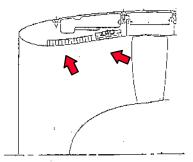
#### **Fan Noise Reduction Research** 1996 NASA/Northrop Grumman Active Noise Control Fan Test

Passive

Uniform




Hybrid Active/Passive



Near Grazing Incidence Fan Noise; Modest Overall Attenuation.

Initial Segment Scatters Modes into Higher Order Radial Modes. Limited Bandwidth of Attenuation Since Liner is Efficient only near Design RPM. Initial Active Control Segment Compensates for Changing Parameters Resulting from Mode Mixture Variations with Fan Speed. High Bandwidth of Attenuation.

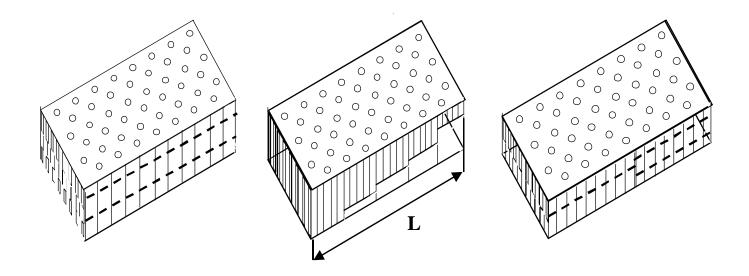


Northrop Grumman Hybrid Active/Passive Liner Installed in the NASA ADP Fan Rig at the NASA LeRC 9'x15' Wind Tunnel

- Superior Performance Relative to Conventional Uniform Passive Liners Over Extended Fan Speeds
- 3 to 10 dB Attenuation Increase Over Uniform Passive Liners for ADP Fan over the Speed Range of 5200 to 6000 RPM



### **Best Performing Liner Configurations**



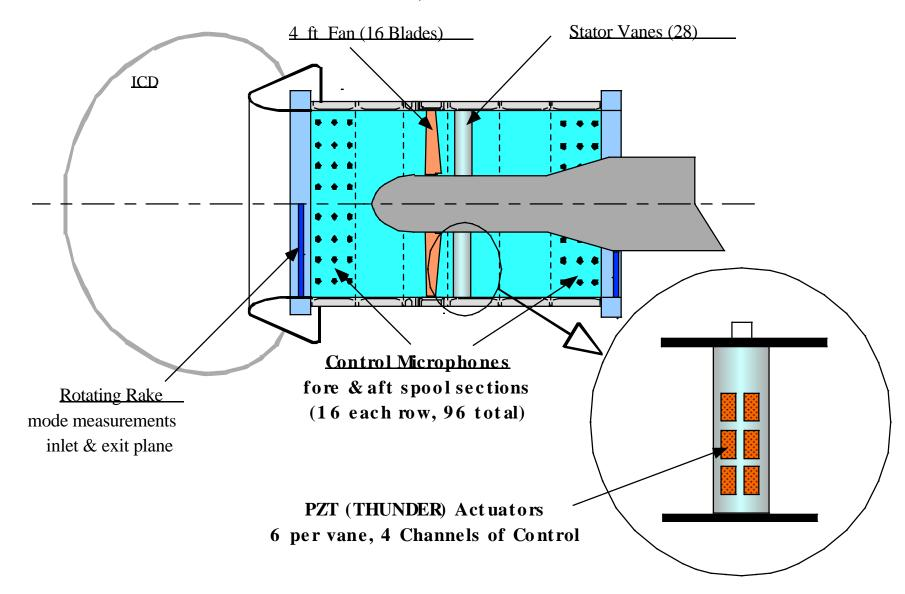
Series elements (3 layers)

Parallel element

Combined (single layer) (series & parallel)



#### **Fan Noise Reduction Research** 1998 NASA/BBN Active Noise Control Fan Test





### Honeywell TFE731-60 Engine Test



**Chevron Nozzles** 



Variable Area Nozzle



TFE731-60 Engine with Inflow Control Device (ICD)



**Rotating Microphone** 



**Scarfed Inlet**